



A GLOBAL CO₂ TAX FOR SUSTAINABLE DEVELOPMENT?

CARBON LEAKAGE, RENEWABLE ENERGY AND COALITIONS

Urs Steiner Brandt & Gert Tinggaard Svendsen (accepted, Journal of Sustainable Development)





Outline:

- 1. Introduction
- 2. Tax and renewable energy
- 3. Lobbying
- 4. The socio-economic impact
- 5. Conclusion





1. Introduction

1.1 Rio+20 (2012)

Twin goal:

- i) Facilitate growth of green industries
- ii) Enhance quality of institutions





1.2 Research question

Non-productive negotiations...simple solution?

"Can a CO₂ tax secure the Rio+20 twin goal at the global level?"

Gap: Cost-effective and politically feasible!





2. Tax and Renewable Energy

2.1 Tax

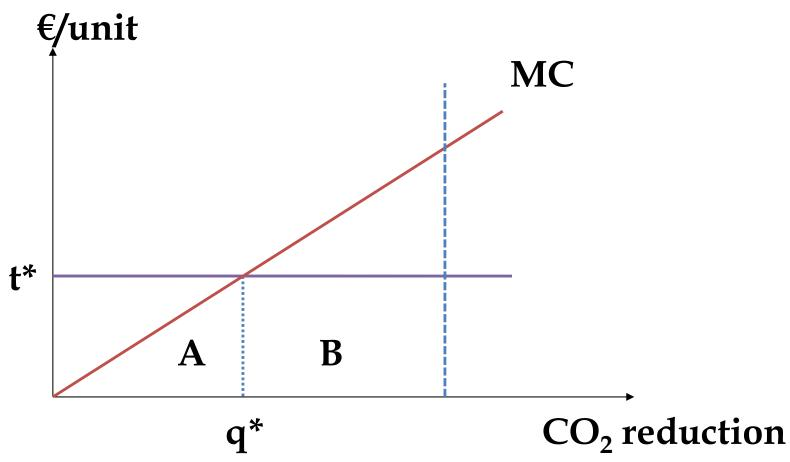
Economists: Green taxation (Pigou 1920)

Figure 1, global CO₂ tax





CO₂ Taxation







2.2 Renewable energy

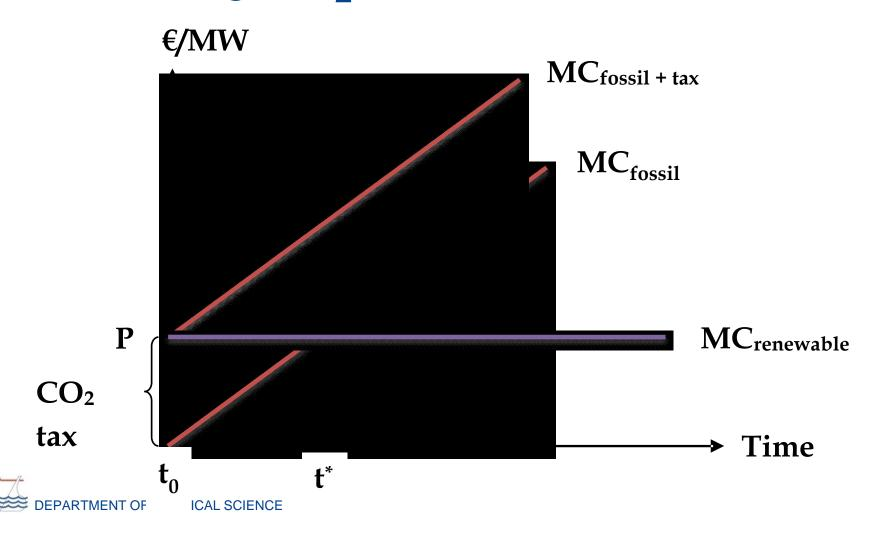
How does a global CO₂ tax affect the potential shift from non-renewable to renewable energy (green economy)?

Figure 2: Switch point.





From fossil fuels to renewable energy when taxing CO₂





3. Lobbying

3.1 Winners/Losers

Economic part: "green light" for the global use of CO₂ taxation.

What about the political feasibility?





Consumers: Potential winners (tax revenue can be used to lower distortive taxes).

Producers: Losers (reduction costs and tax payments).

Asymmetry.





3.2 Negotiations

So far not possible to introduce a common CO₂ tax in the EU or the US!

Main argument: loss of jobs.





"Carbon leakage"

China/India!

Competitiveness, however, not ruined when all countries are taxed the same (uniform)!





3.3 New coalitions

"Brown" industry vs. environmental groups.

Brandt and Svendsen (2002): How wind turbine producers joined forces with environmental organizations in promoting ambitious target levels for renewable energy.





3.4 Administration simple

Possible to implement global CO₂ taxation even when national institutions are "bad".

CO₂ tax basically a 'painted' energy tax according to CO₂ content in fossil fuels.





Developing countries may find CO2 taxation highly attractive as a tool to collect taxes.

Tax revenue may be invested in better institutions, for example by fighting corruption efficiently.





4. The socio-economic impact

2009 Copenhagen meeting (COP15):

Limit the increase in global mean temperature below 2 degrees Celsius (compared to 2000).

- → Carbon tax in the 2 degrees scenario?
- → How this tax will affect various countries and how are the incentives to reduce emissions?



Carbon price

Carbon price in the 2 degrees scenario (Nordhaus, 2010) (2010 prices, \$/ton CO₂)

Year	2015	2025	2035	2045	2055	2105
CO ₂ tax (\$/ton)	24.24	43.63	69.32	107.04	160.04	277.18



<u>IPAT – measure</u>

We illustrate the consequences of a tax for different countries by use of the IPAT identity.

This identity is given by

$$I \equiv P \cdot A \cdot T$$

 $Impact \equiv population \cdot affluence \cdot technology$



For CO₂ emissions, we plug in:

$$CO_2 \equiv population \cdot \frac{GDP}{population} \cdot \frac{CO_2}{GDP}$$



Given emission in country i $E_{CO_2}^i$, and uniform tax rate t_u , total tax payment (revenue) in country i (R_t^i) is given by:

$$R_t^i = t_u \cdot E_{CO_2}^i$$

Inserting:

$$\frac{R_t^i}{P^i} \equiv \frac{GDP^i}{P^i} \cdot t_u \cdot \frac{E_{CO_2}^i}{GDP^i}$$



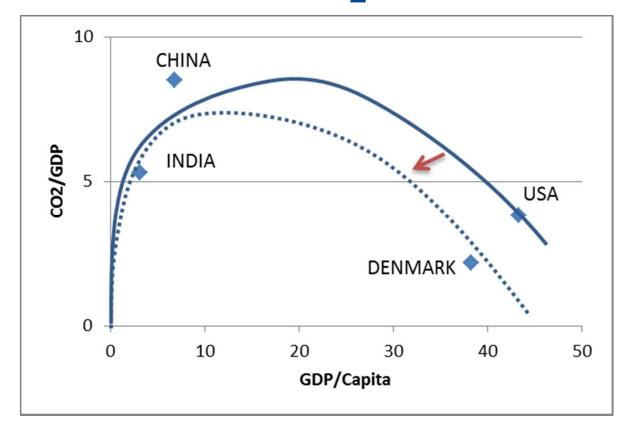
IPAT measures for four countries

10\$/ton CO₂ tax (2009 numbers).

Countries	GDP	CO_2	pop	GDP/pop	CO ₂ /GDP	t*CO ₂ /GDP	taxpayment/pop
	(\$)	(ton)		(\$)	Ton/\$		
USA	1.39E+13	5.3E+09	3.07E+08	45305.1	3.81E-04	3.81E-03	172.7
China	9.05E+12	7.69E+09	1.33E+09	6797.8	8.49E-04	8.49E-03	57.7
India	3.73E+12	1.98E+09	1.19E+09	3132.9	5.31E-04	5.31E-03	16.6
Denmark	2.11E+11	4.57E+07	5.52E+06	38268.0	2.16E-04	2.16E-03	82.7



The main effect of a CO₂ tax



> Red arrow indicates how a tax moves countries towards a lower CO2/GDP path



Reasons

We consider that the (main) reason for this is that the tax-system punishes inefficient use of fossil fuels (column 8, taxpayment/pop).

While the US does not have any significant price on carbon, there are several price mechanisms in place for Denmark such as CO_2 taxes and other energy taxes combined with the European Emission Trading System.



Further consequences

- i) Punish inefficient energy usage: The CO₂/GDP in the US and China will decrease following the CO₂ tax because the tax system punishes inefficient usage of fossil fuels.
- ii) Eliminating leakage:
 Some of the Danish reduction in CO_2 might be caused by leakage effects. Such effects will be eliminated in the global uniform tax system.



5. Conclusion

Bold conjecture:

A global CO₂ tax should be considered to meet the two main challenges of green economy and better institutions from Rio+20.



Economically: double dividend

Politically: carbon leakage and new coalitions

Administratively: simple, even bad institutions.



Policy recommendations

Future climate negotiations:

Define specific and binding global CO2 target levels and tax at the right level.

If somebody cheats, supranational authority such as WTO (potential trade sanctions)...